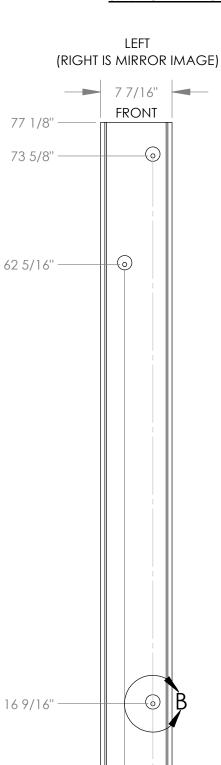
67-72 CHEVY TRUCK SHORT STEPSIDE BED WOOD



3 9/16" -

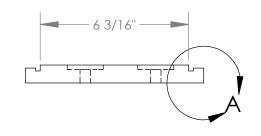
0'' -

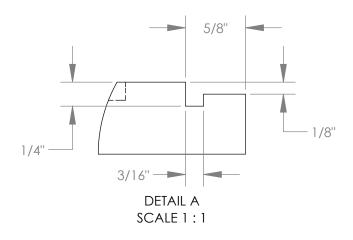
(9)

WIDTHS

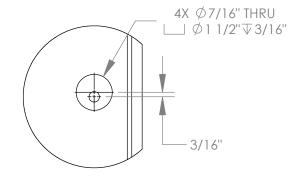
2X 3 1/8", 2 1/2" FACE, NOTCHED ONE SIDE 2X 5-7/16", 4 3/16" FACE 4X 7 7/16", 6 3/16" FACE, TWO GET HOLES

NOTCHES





HOLES



DETAIL B SCALE 1:4